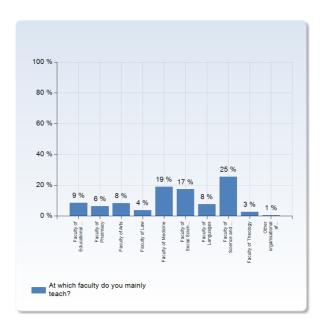


Experiences of the transition to digital distance education - teaching staff survey

Answer Count: 963

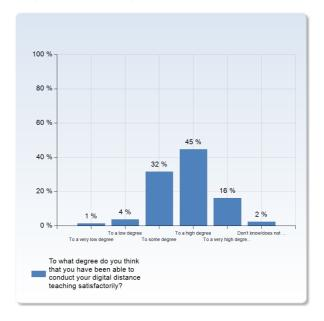
1 At which faculty do you mainly teach?

| At which faculty do you mainly teach? | Number of Responses |
|---------------------------------------|---------------------|
| Faculty of Educational Sciences | 83 (9%) |
| Faculty of Pharmacy | 61 (6%) |
| Faculty of Arts | 81 (8%) |
| Faculty of Law | 37 (4%) |
| Faculty of Medicine | 182 (19%) |
| Faculty of Social Sciences | 167 (17%) |
| Faculty of Languages | 74 (8%) |
| Faculty of Science and Technology | 245 (25%) |
| Faculty of Theology | 27 (3%) |
| Other organisational affiliation | 5 (1%) |
| Total | 962 (100%) |



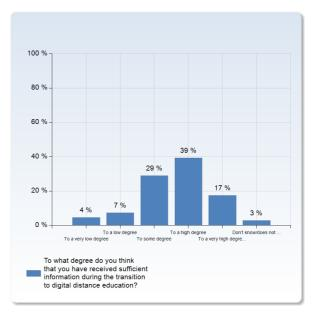
2 To what degree do you think that you have been able to conduct your digital distance teaching satisfactorily?

| To what degree do you think that you have been able | Number of |
|---|------------|
| to conduct your digital distance teaching satisfactorily? | Responses |
| To a very low degree | 14 (1%) |
| To a low degree | 36 (4%) |
| To some degree | 304 (32%) |
| To a high degree | 428 (45%) |
| To a very high degree | 156 (16%) |
| Don't know/does not apply | 22 (2%) |
| Total | 960 (100%) |



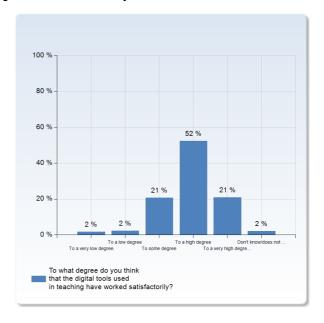
3 To what degree do you think that you have received sufficient information during the transition to digital distance education?

| To what degree do you think that you have received sufficient information during the transition to digital | Number of |
|--|-----------|
| distance education? | Responses |
| To a very low degree | 43 (4%) |
| To a low degree | 70 (7%) |
| To some degree | 276 (29%) |
| To a high degree | 376 (39%) |
| To a very high degree | 167 (17%) |
| Don't know/does not apply | 27 (3%) |
| | 959 |
| Total | (100%) |



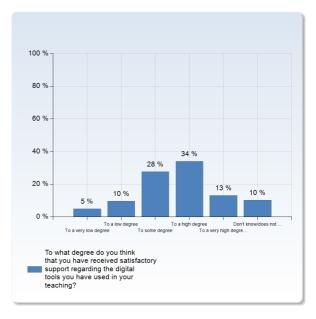
4 To what degree do you think that the digital tools used in teaching have worked satisfactorily?

| To what degree do you think that the digital tools | Number of |
|--|------------|
| used in teaching have worked satisfactorily? | Responses |
| To a very low degree | 17 (2%) |
| To a low degree | 22 (2%) |
| To some degree | 197 (21%) |
| To a high degree | 499 (52%) |
| To a very high degree | 200 (21%) |
| Don't know/does not apply | 20 (2%) |
| Total | 955 (100%) |



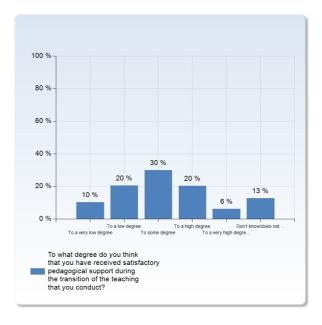
5 To what degree do you think that you have received satisfactory support regarding the digital tools you have used in your teaching?

| To what degree do you think that you have received satisfactory support regarding the digital tools you have used in your teaching? | Number of Responses |
|---|---------------------|
| To a very low degree | 48 (5%) |
| To a low degree | 93 (10%) |
| To some degree | 264 (28%) |
| To a high degree | 325 (34%) |
| To a very high degree | 125 (13%) |
| Don't know/does not apply | 98 (10%) |
| Total | 953 (100%) |



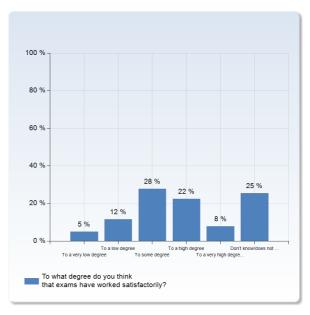
6 To what degree do you think that you have received satisfactory pedagogical support during the transition of the teaching that you conduct?

| To what degree do you think that you have received | Number of |
|--|-----------|
| satisfactory pedagogical support during the transition of the teaching that you conduct? | Responses |
| To a very low degree | 99 (10%) |
| To a low degree | 197 (20%) |
| To some degree | 288 (30%) |
| To a high degree | 195 (20%) |
| To a very high degree | 59 (6%) |
| Don't know/does not apply | 123 (13%) |
| | 961 |
| Total | (100%) |



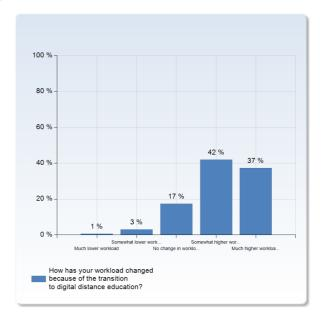
8 To what degree do you think that exams have worked satisfactorily?

| To what degree do you think that exams have worked satisfactorily? | Number of Responses |
|--|------------------------|
| To a very low degree | 48 (5%) |
| To a low degree | 110 (12%) |
| To some degree | 265 (28%) |
| To a high degree | 214 (22%) |
| To a very high degree | 75 (8%) |
| Don't know/does not apply | 243 (25%) |
| Total | 955 (100%) |



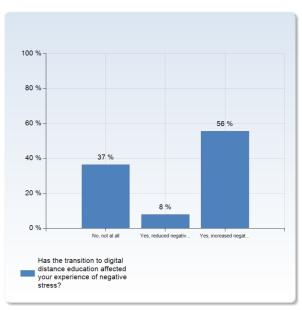
9 How has your workload changed because of the transition to digital distance education?

| How has your workload changed because of the | Number of |
|--|------------|
| transition to digital distance education? | Responses |
| Much lower workload | 5 (1%) |
| Somewhat lower workload | 29 (3%) |
| No change in workload | 166 (17%) |
| Somewhat higher workload | 399 (42%) |
| Much higher workload | 355 (37%) |
| Total | 954 (100%) |



10 Has the transition to digital distance education affected your experience of negative stress?

| Has the transition to digital distance education affected your experience of negative stress? | Number of Responses |
|---|---------------------|
| No, not at all | 346 (37%) |
| Yes, reduced negative stress | 75 (8%) |
| Yes, increased negative stress | 526 (56%) |
| Total | 947 (100%) |



11 Have you experienced any feelings of loneliness in your working situation during the transition to digital distance education?

| Have you experienced any feelings of loneliness in | |
|---|-----------|
| your working situation during the transition to digital | Number of |
| distance education? | Responses |
| No, not at all | 405 (43%) |
| Yes, reduced loneliness | 24 (3%) |
| Yes, increased loneliness | 519 (55%) |
| | 948 |
| Total | (100%) |

