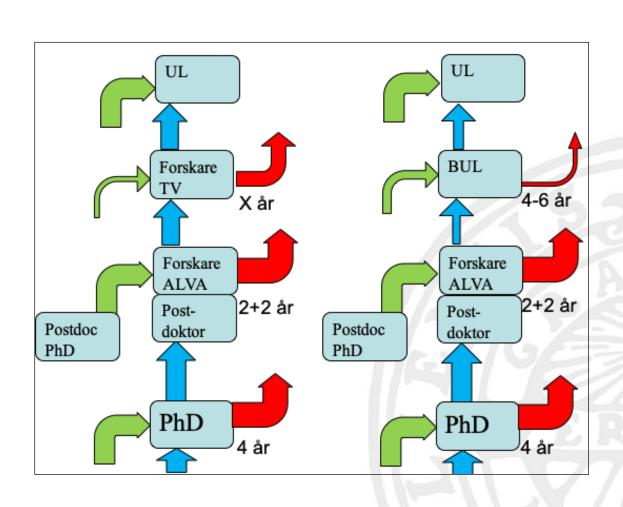


### Career perspectives, PhD students

- Marika Edoff, Department of Material Science
- Project leader Career paths in Academia (UU 2019-2020)

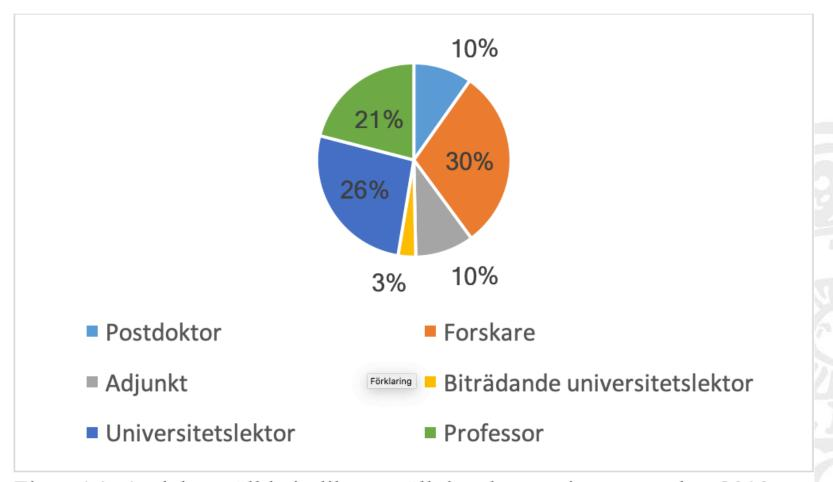


## Career paths at UU today





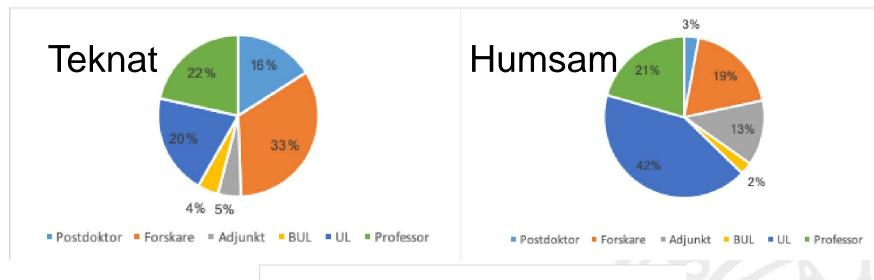
# Share of teachers/researchers at

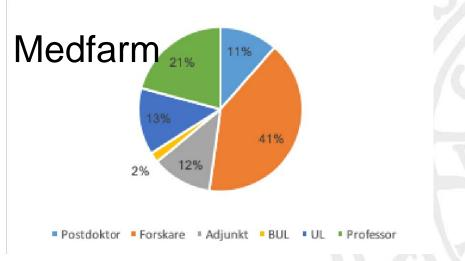


Figur A1: Andel anställda i olika anställningskategorier, november 2019



#### Share at the research domains







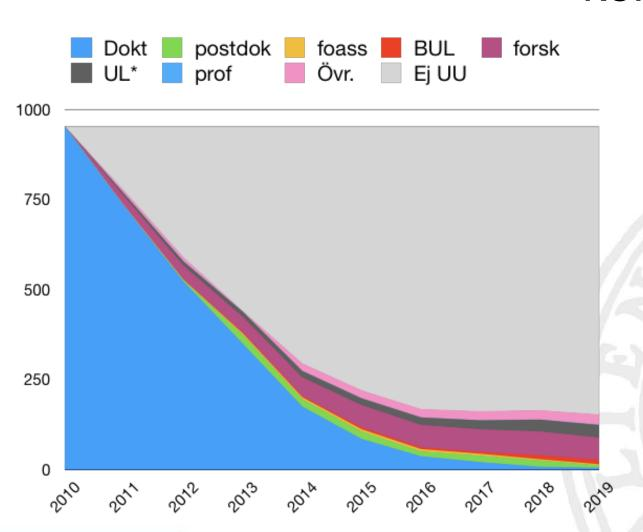
# From the yearly report (2020)

#### 2020

Annan undervisande och forskande personal					
Totalt	2 168	2 106	2 096	2 147	2 204
– kvinnor/män (%)	47/53	47/53	45/55	44/56	45/55
Forskare	758	716	724	740	747
– kvinnor/män (%)	39/61	41/59	41/59	41/59	42/58
Doktorandanställning**	1 241	1 240	1 239	1 285	1 322
– kvinnor/män (%)	49/51	49/51	47/53	45/55	45/55
Övriga***	170	150	133	121	134
– kvinnor/män (%)	63/37	60/40	59/41	57/43	59/41



# Following the 2010 PhD student kohort at UU





#### Other careers for PhD students

- Academia outside of UU
- Other careers than academic at UU
- Governmental offices
- Industry



### Career planning

- We need to prepare the students also for other careers than within academia
- Career talks should include also talking about other opportunities
- Mentorship
- Expanding network also to outside academia
  - Strategic industrial partners at UU
  - Conferences
  - Industry PhD students (about 50 on-going)
- IP education